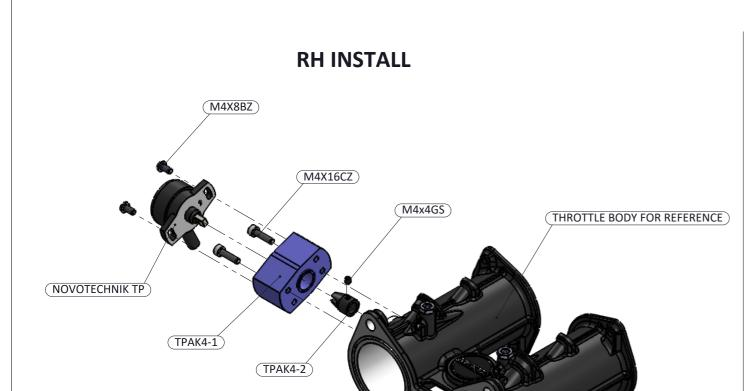
## NOT COMPATIBLE WITH SFC, SS, SFS, SFD

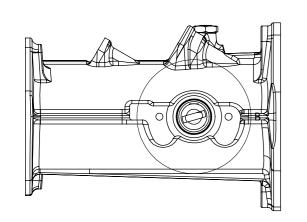
DETAIL A SCALE 2 : 1.75

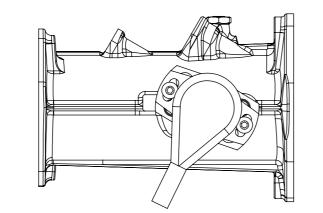
## TPAK4 - ASSEMBLY INSTRUCTIONS



## **Engineered to win**

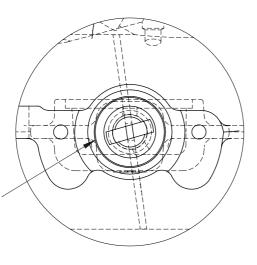




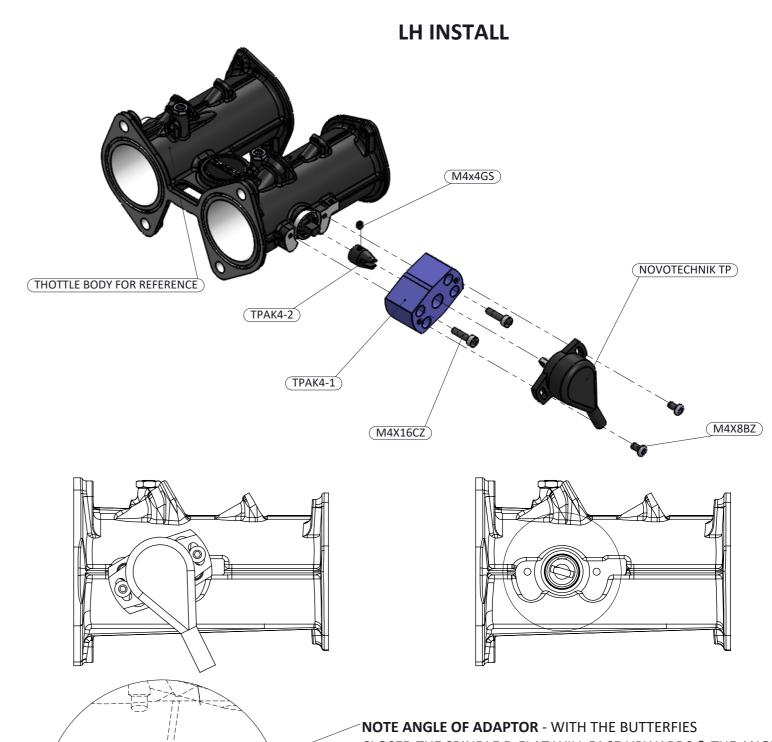


**NOTE ANGLE OF ADAPTOR** - WITH THE BUTTERFIES CLOSED THE SPINDLE D-FLAT WILL FACE UPWARDS & THE ANGLE OF THE TP ADAPTOR SHOULD BE AS SHOWN.

ONLY ONE GRUB SCREW TO BE INSTALLED PERPENDICULAR TO THE D-FLAT.



DETAIL B SCALE 2 : 1.75



NOTE ANGLE OF ADAPTOR - WITH THE BUTTERFIES
CLOSED THE SPINDLE D-FLAT WILL FACE UPWARDS & THE ANGLE
OF THE TP ADAPTOR SHOULD BE AS SHOWN.

ONLY ONE GRUB SCREW TO BE INSTALLED PERPENDICULAR TO THE D-FLAT.

Frame: 1 of 1

Version: 2

Tel 01746 768810 © JENVEY DYNAMICS LTD. 2015

Web WWW.JENVEY.CO.UK