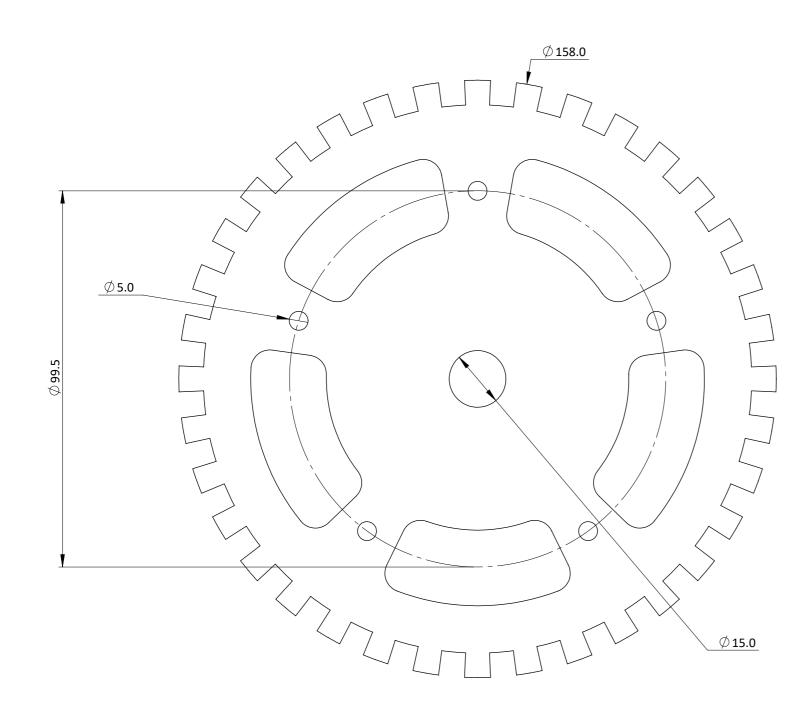
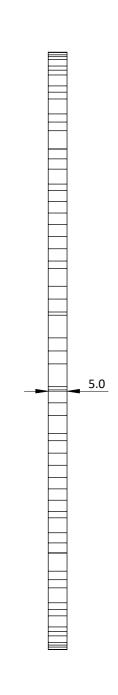
TW03_WEB - TRIGGER WHEEL









Trigger wheel 158 / 15mm (36)

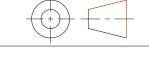
Trigger wheel for which fits aftermarket ECU to get crankshaft signal.

Used in conjunction with a Hall or VR sensor connected to the ECU. Mounting of the trigger wheel must be done on the crankshaft pulley / adapter. The sensor is then mounted at a distance of about 0.5-1mm to the trigger wheel. The sensor should also be centered on the trigger wheel.

Dimensions: Material: Steel Teeth: 36-1

Bolt circle PCD: 99.5mm

1 of 1 Frame: Version: 1 Tel 01746 768810



© JENVEY DYNAMICS LTD. 2021

Web WWW.JENVEY.CO.UK